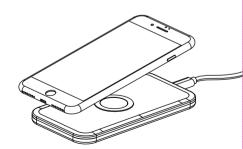


Wireless Charger

IG1893

User's Manual

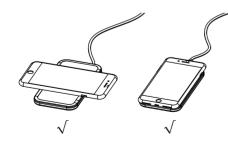


Thank you for purchasing our iGear.com.au Wireless Charger. Before getting started, please read the user manual carefully in order to ensure proper operation and optimised performance of this product. Hope you have an enjoyable experience.

Product Introduction

This Wireless Charger Stand works with all QI standard mobile phones, simply place your phone on the stand as shown below. No charging cable is required to be connected to your phone.

Correct Placement of the Mobile Phone



Applicable Devices

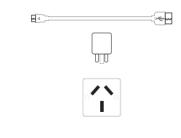
Compatible devices for 5W Wireless Charger

Samsung: Note 8 / S8 / S8+ / S7 Edge / S7 / Note 5 S6 Edge / S6 Edge + / S6

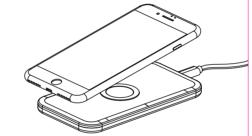
Apple: iPhone 8 / iPhone 8 Plus / iPhone X

Instructions

1. To power up your wireless charger, insert the Micro USB cable provided into any standard USB power



Charger as shown below.



Product Specification

5W fast wireless charger

- Input: 5V-2A
- Output: 5V-1A
- Charging Efficiency: 75%

2. Connect the Micro USB Charging Cable to you Wireless

Standard Accessories Included

- Wireless Charger
- Micro USB Cable

Important Information

- 1. Please keep the Wireless Charger away from water and liquids as these can damage the device.
- 2. If you need to clean the charger, please make sure it is not connected to any power supply.
- 3. Do not use the charger in temperatures below -20°C or above 45°C as this could cause damage to the device.



Wireless Charger

IG1893

User's Manual

